Site Plan

TOWNHOMES



Three Bedroom + Den 1390 sF

TOWNHOMES



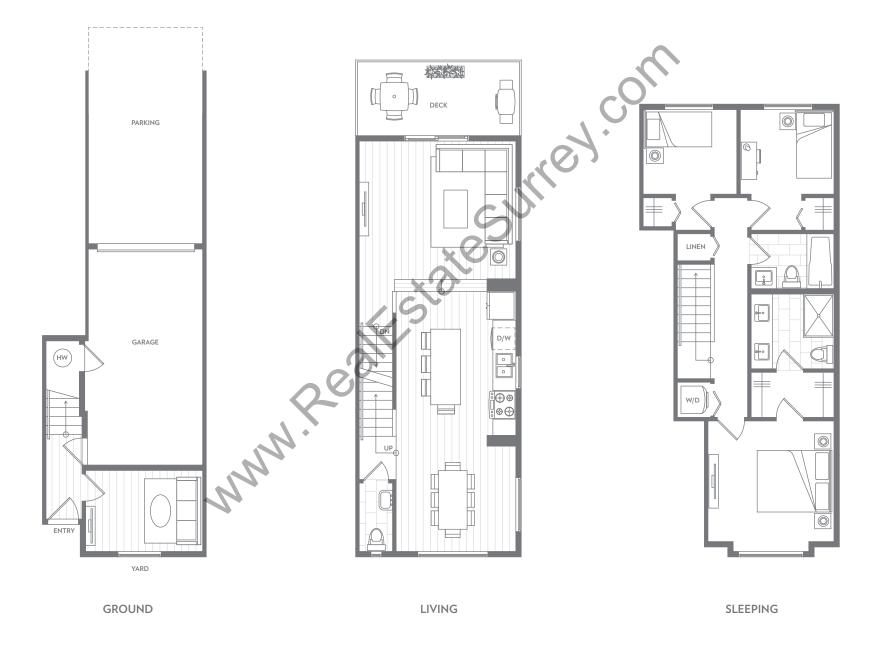
D1 Three Bedroom + Den 1437 sF

TOWNHOMES

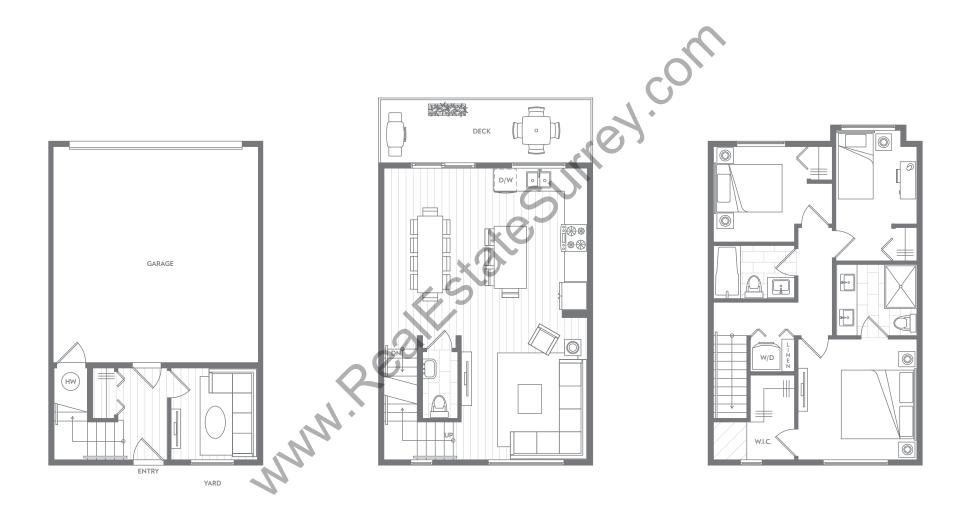


D2 Three Bedroom + Den 1405 sF

TOWNHOMES



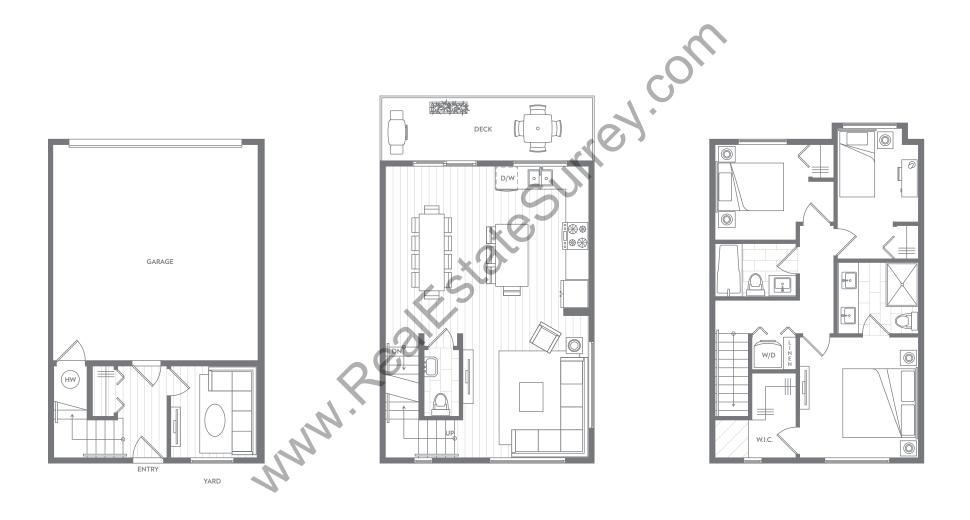




GROUND

LIVING





GROUND

LIVING



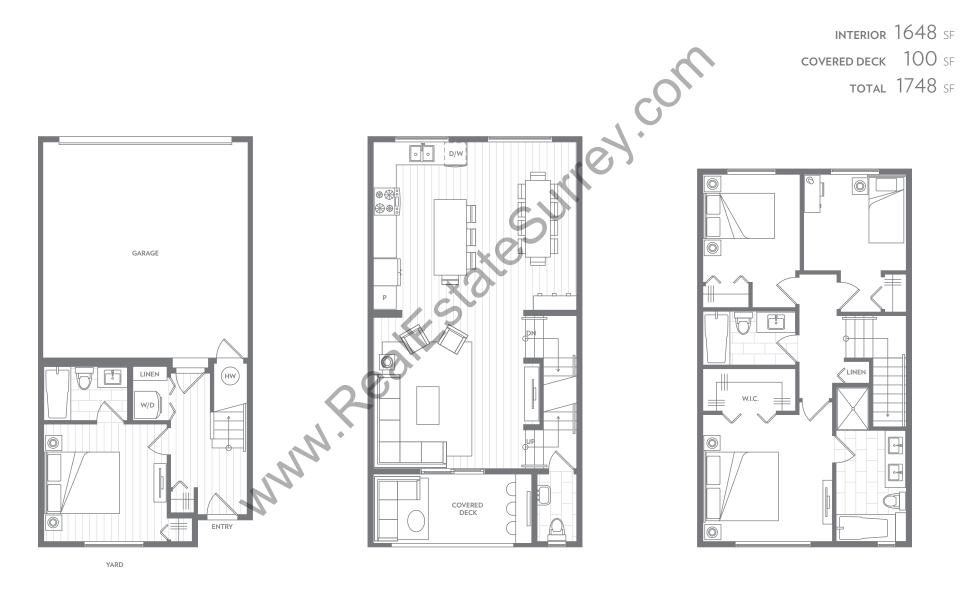






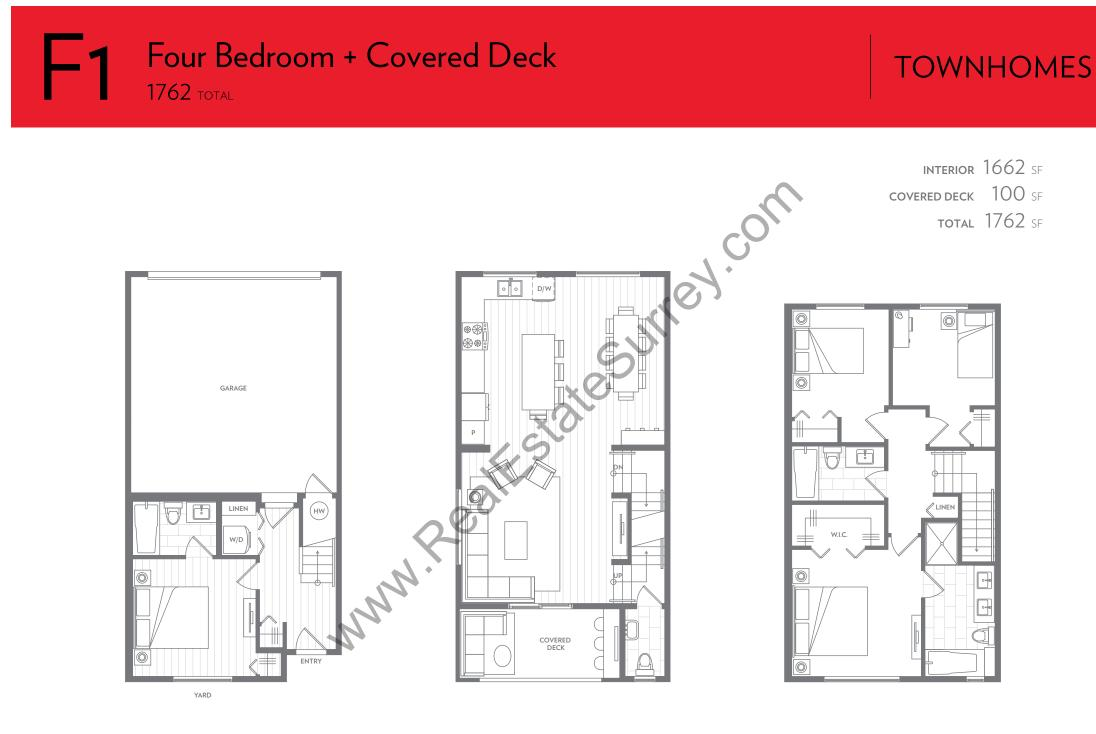
Four Bedroom + Covered Deck 1748 TOTAL

TOWNHOMES



GROUND

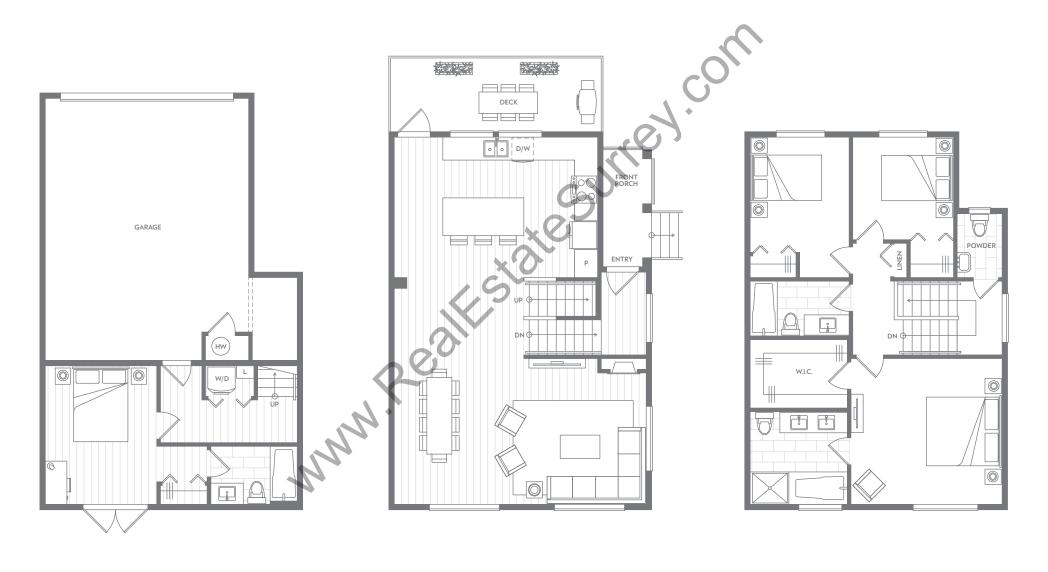
LIVING



GROUND

LIVING





GROUND

LIVING

Awesome Features

TOWNHOMES

FLEETWOOD LOCATION

Ideally located directly on the new SkyTrain in Fleetwood

Conveniently located 5 minutes South of City Centre on major transit + commuter routes

Bordering a brand new city park

TIMELESS EXTERIORS

Timeless shingle style architecture

Design elements highlight well-proportioned gables, protruding bays, flower boxes, real wood shutters and functional front stoops

Individual entry gate and walk way

Indoor amenity building featuring social room, kitchen, yoga studio and massive patio

Expansive deck

Layered landscaping of grasses, flowering shrubs and trees

Green space with landscaped walking paths

Community park with garden plots for herbs and vegetables

THOUGHTFUL INTERIORS

Contemporary open living spaces with durable hardwood laminate flooring

Big character low-E windows to maximize light, ventilation, and energy efficiency

Tall 9' ceiling on main living level

Powder room on main living level (most plans)

Master bedroom designed for a king-sized bed

Walk-in or walk-thru closet in the master bedroom (plan specific)

Pantry, linen closet, and flexible storage

Space for full-sized washer + dryer

Custom drywall features to define & enhance space

Professionally designed lighting package

Contemporary clean-lined baseboards and door casings

Electric baseboard heating with individual thermostat controls in all rooms

Entertainment centre wire management system

Side-by-side garage with under-stair storage (plan specific)

Silent operation garage door opener with two remotes

SPACIOUS KITCHENS

Convenient open-island, oversized kitchen

Contemporary, dark oak flat-panel or white shaker cabinetry with designer stainless steel hardware and soft close doors

Modern ceramic tile backsplash

Imported quartz countertop

Stainless steel double bowl sink

Polished chrome high-arc faucet with integrated spray

Stainless steel high-end appliance package

Full-height pantry (plan specific)

BEAUTIFUL BATHROOMS

Contemporary, dark oak flat-panel or white shaker cabinetry with designer stainless steel hardware and soft close doors

Single-lever Grohe faucets in polished chrome

Deep soaker tubs and oversized showers with surrounding ceramic tile (plan specific)

Imported quartz countertop

Handset porcelain floor tiles

TOTO toilets

Double vanity sinks

Floating vanity with optional custom lighting

DAWSON + SAWYER STANDARD

Sturdy 2 × 6 exterior wall construction with R20 insulation

State-of-the-art rainscreen system

Limited lifetime manufacturer warranty on reinforced asphalt shingle roof with R40 insulation

All homes outfitted with smoke detectors, along with carbon monoxide detectors in bedrooms

Low VOC paint and carpet

Protected by Travelers 2/5/10 Warranty Program

- 2-year Materials and Labour
- 5-year Building Envelope
- 10-year Structural

Superior service by our in-house Homeowner Care Team

dawsonsawyer.ca 604.560.6290 fleetwoodvillage@dawsonsawyer.ca

Renderings in this brochure are conceptual. These are not exact images of the final product.