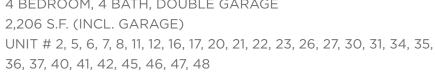
4 BEDROOM, 4 BATH, DOUBLE GARAGE 2,206 S.F. (INCL. GARAGE)





LOWER FLOOR

708 S.F. (GARAGE 430 S.F.)

MAIN FLOOR

789 S.F. (BALCONY 76 S.F.)

UPPER FLOOR

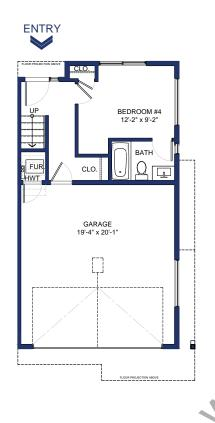


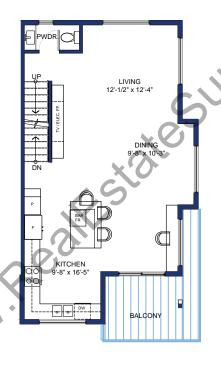


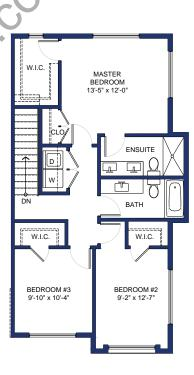


4 BEDROOM, 4 BATH, DOUBLE GARAGE 2,249 S.F. (INCL. GARAGE) UNIT # 38









LOWER FLOOR

714 S.F. (GARAGE 434 S.F.)

MAIN FLOOR

841 S.F. (BALCONY 110 S.F.)

UPPER FLOOR

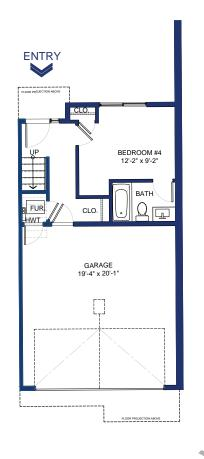


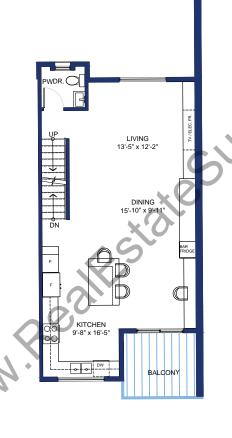


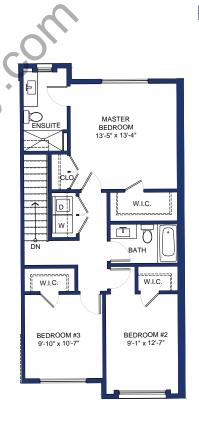


Unit Type 2A

4 BEDROOM, 4 BATH, DOUBLE GARAGE 2,225 S.F. (INCL. GARAGE) UNIT # 15









714 S.F. (GARAGE 434 S.F.)

MAIN FLOOR

792 S.F. (BALCONY 72 S.F.)

UPPER FLOOR





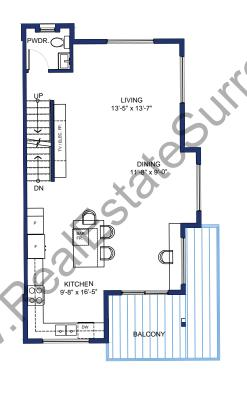


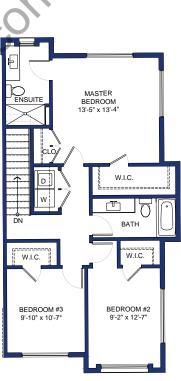
Unit Type 2B

4 BEDROOM, 4 BATH, DOUBLE GARAGE 2,265 S.F. (INCL. GARAGE) UNIT # 9, 19, 29, 39, 44









LOWER FLOOR

714 S.F. (GARAGE 434 S.F.)

MAIN FLOOR

882 S.F. (BALCONY 142 S.F.)

UPPER FLOOR







Unit Type 2C

4 BEDROOM, 4 BATH, DOUBLE GARAGE 2,300 S.F. (INCL. GARAGE) UNIT # 32

714 S.F. (GARAGE 434 S.F.)



882 S.F. (BALCONY 110 S.F.)







Unit Type 2D

4 BEDROOM, 4 BATH, DOUBLE GARAGE 2,300 S.F. (INCL. GARAGE) UNIT # 25



LOWER FLOOR

714 S.F. (GARAGE 434 S.F.)

MAIN FLOOR

882 S.F. (BALCONY 110 S.F.)

UPPER FLOOR





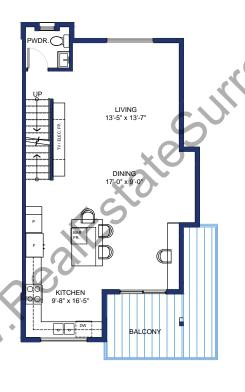


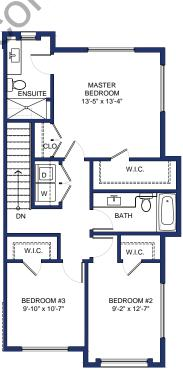
Unit Type 2E

4 BEDROOM, 4 BATH, DOUBLE GARAGE 2,265 S.F. (INCL. GARAGE) UNIT # 13









LOWER FLOOR

714 S.F. (GARAGE 434 S.F.)

MAIN FLOOR

882 S.F. (BALCONY 142 S.F.)

UPPER FLOOR

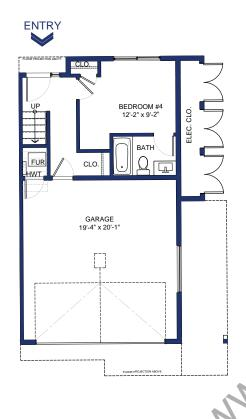


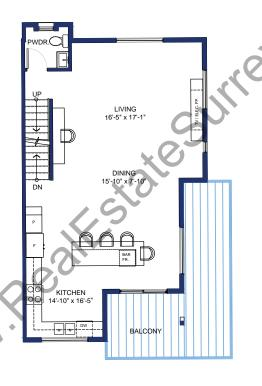


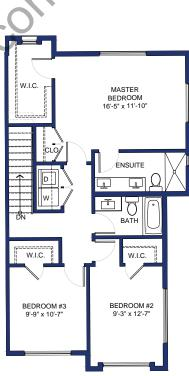


4 BEDROOM, 4 BATH, DOUBLE GARAGE 2,331 S.F. (INCL. GARAGE) UNIT # 24









LOWER FLOOR

714 S.F. (GARAGE 434 S.F.)

MAIN FLOOR

975 S.F. (BALCONY 203 S.F.)

UPPER FLOOR



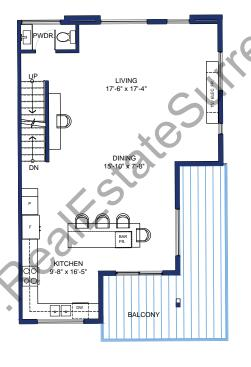


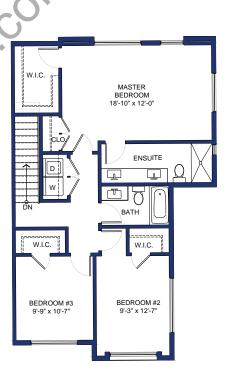


4 BEDROOM, 4 BATH, DOUBLE GARAGE 2,403 S.F. (INCL. GARAGE) UNIT # 49









LOWER FLOOR

714 S.F. (GARAGE 434 S.F.)

MAIN FLOOR

1009 S.F. (BALCONY 201 S.F.)

UPPER FLOOR

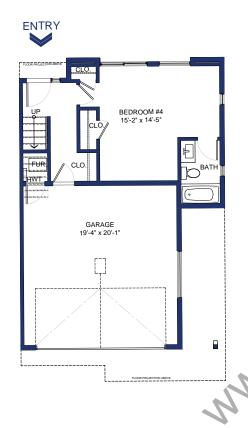


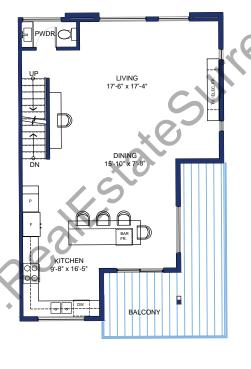




4 BEDROOM, 4 BATH, DOUBLE GARAGE 2,504 S.F. (INCL. GARAGE) UNIT # 1, 3









LOWER FLOOR

814 S.F. (GARAGE 433 S.F.)

MAIN FLOOR

1004 S.F. (BALCONY 195 S.F.)

UPPER FLOOR



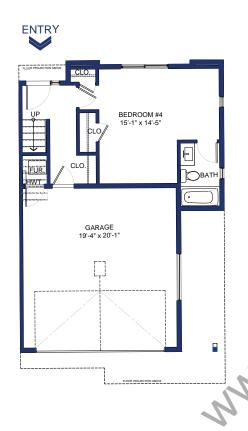


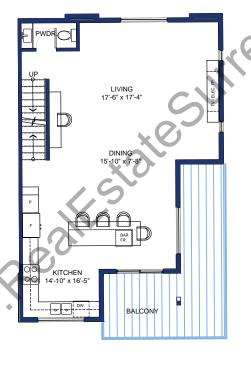


Unit Type 5A

4 BEDROOM, 4 BATH, DOUBLE GARAGE 2,504 S.F. (INCL. GARAGE) UNIT # 43









LOWER FLOOR

814 S.F. (GARAGE 433 S.F.)

MAIN FLOOR

1004 S.F. (BALCONY 195 S.F.)

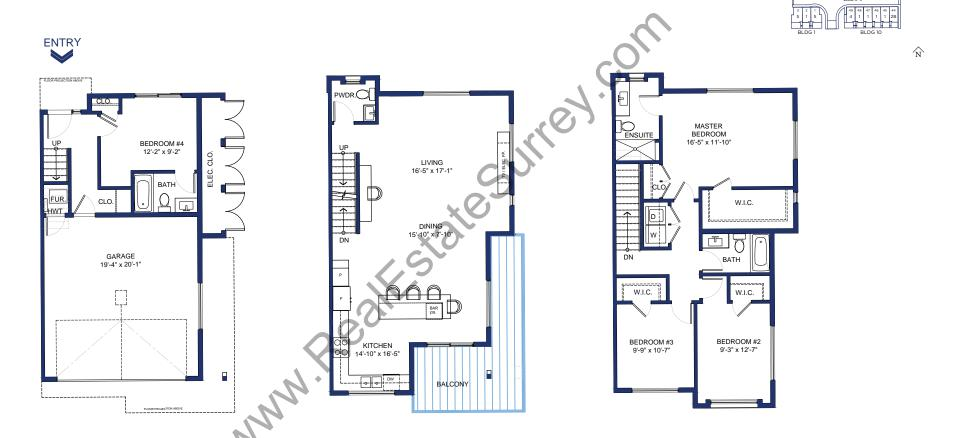
UPPER FLOOR







4 BEDROOM, 4 BATH, DOUBLE GARAGE 2,336 S.F. (INCL. GARAGE) UNIT # 4, 10, 18



LOWER FLOOR

714 S.F. (GARAGE 434 S.F.)

MAIN FLOOR

937 S.F. (BALCONY 164 S.F.)

UPPER FLOOR







Unit Type 6A

4 BEDROOM, 4 BATH, DOUBLE GARAGE 2,336 S.F. (INCL. GARAGE) UNIT # 33



LOWER FLOOR

714 S.F. (GARAGE 434 S.F.)

MAIN FLOOR

834 S.F. (BALCONY 77 S.F.)

UPPER FLOOR





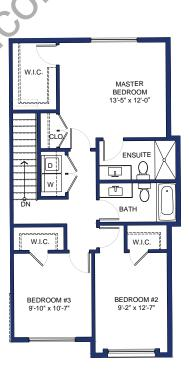


4 BEDROOM, 4 BATH, DOUBLE GARAGE 2,230 S.F. (INCL. GARAGE) UNIT # 28









LOWER FLOOR

714 S.F. (GARAGE 434 S.F.)

MAIN FLOOR

799 S.F. (BALCONY 77 S.F.)

UPPER FLOOR





